

This booklet is a collection of reflections, wanders, activities from Muddy Church that may be adaptable at this time.

The idea is to use them as openings for questions, conversations and prayers. There are many questions that are hard to answer, reasonings that are difficult to reconcile. The activities take you away from the news reports and images on screens to focus on God. With wondering it is okay to not have answers, but to have the opportunities to ask the questions and to bring these as part of our prayers and response.








### WANDER Prompts










Create a headband with wild flowers off the ground.

Think about how beautiful things can come from brokenness.





## COLOUR Themes







you find 5 blue things?





needs a

"He leads me beside still waters...



Can you see water anywhere?



Using a paint colour chart or just a bag collect yellow items.

Reflect on how the colours make you feel.

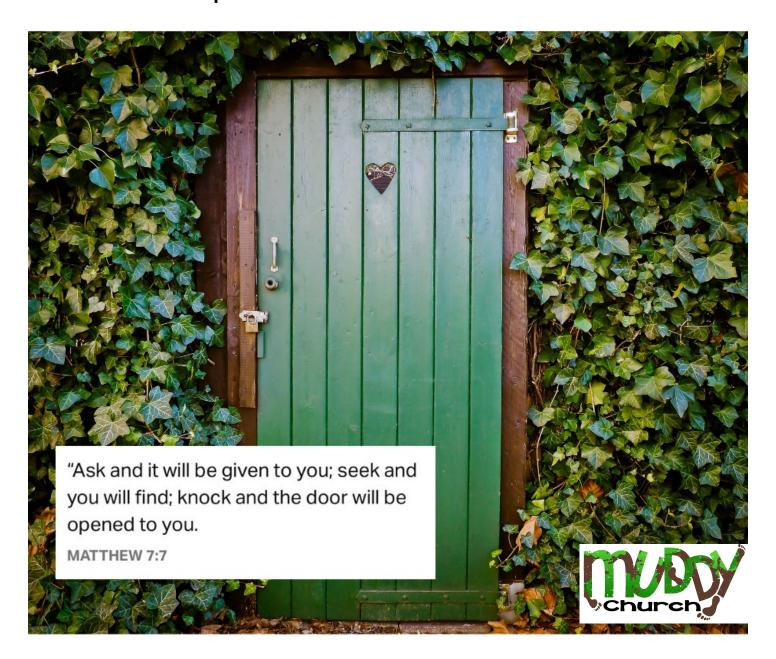
The yellow in the Ukraine flag is to symbolise the fields. These were a place of provision, growth, life. Pray for the healing and restoration of the land.



## REFUGE

#### SHELTER & HOMES


Many people are displaced, leaving their homes and communities. For others who are still living in their villages, towns and cities there is fear of that place that has been home.





Build a shelter, outside you could use sticks and spaces. If you can't get outdoors you can build a blanket fort or under the table.

Use the space to think about how it feels to be safe or hiding.



Create a paper chain of people that you could pray for or write them on the sheet.

## Ctivities Solding



Write chalk messages on a pavement of encouragement or hope.





you card to someone who has taken care of Make or write a thank you.

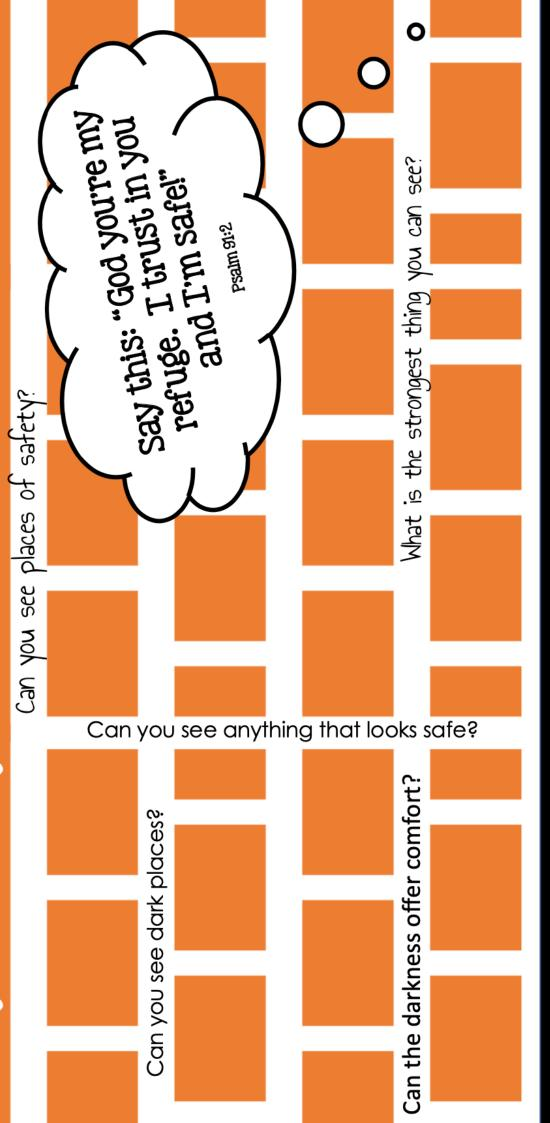


Make a brick using mud and straw or finely ripped paper. Mold this into a recycled plastic box (such as a margarine tub). You will need to leave it for a few days to dry out!



Over the past two years many people have recognised the amazing work are the people you are grateful for or who have taken care of you? of the emergency services. People who work to take care of others. Who

# Can you find a dry leaf?









### BROKENESS Themes





### I wonder if God feels empty?


What can you hear? Are there sounds you don't like? Jesus gave up everything and Can you see Can you see hecame nothing. Can you see things that have given things for someone or something for something else?

Are there things that are ripped?



Step into the empty space or feel it.

How does emptiness feel?



Step onto or feel the sticks

How does it feel when things

are broken?



# Themes

## PRAYING FOR LIGHT IN THE DARKNESS



The people who walked in darkness have seen a great light.

They lived in a land of shadows, but now light is shining on them

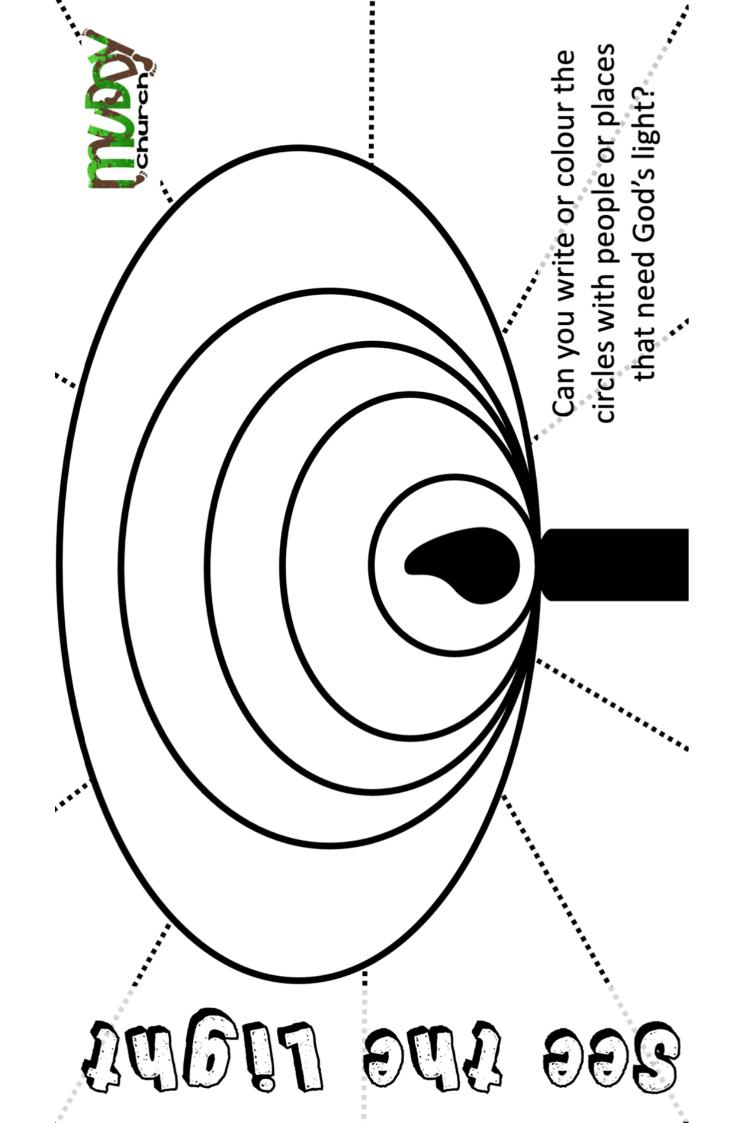




#### LANTERN OF LIGHT

Using a jar from the recycling, add some leaves or petals to the outside using PVA glue.

Add a candle or battery tealight inside and use it as a lantern for a dusk wander or a light for praying around.



Have you ever been afraid in the night?

Can you see the stars?



Even in the daytime the stars are still in the sky, we just can't see them! Are there things you can't see but know are still there?

I Wonder if God can see in the dark?



#### SUNFLOWER TEALIGHT HOLDER

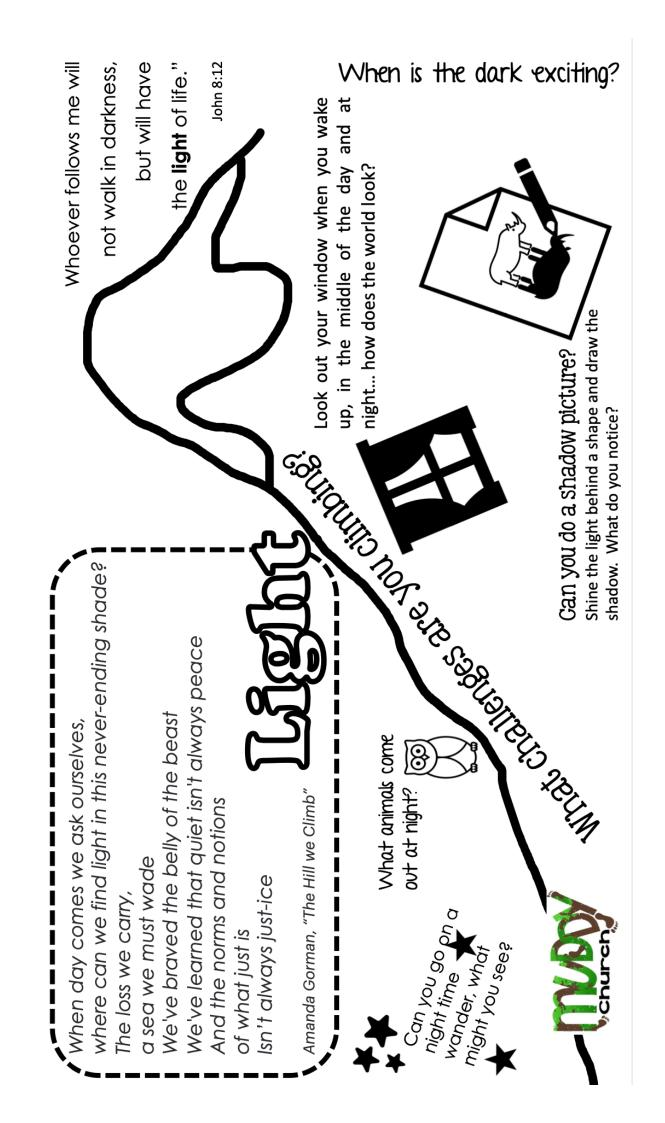
Using air dry clay make a ball and then flatten it.

Cut slits around the edge and then shape these to the petal shapes.
Repeat this and then lay on top of each other.



When dry paint.






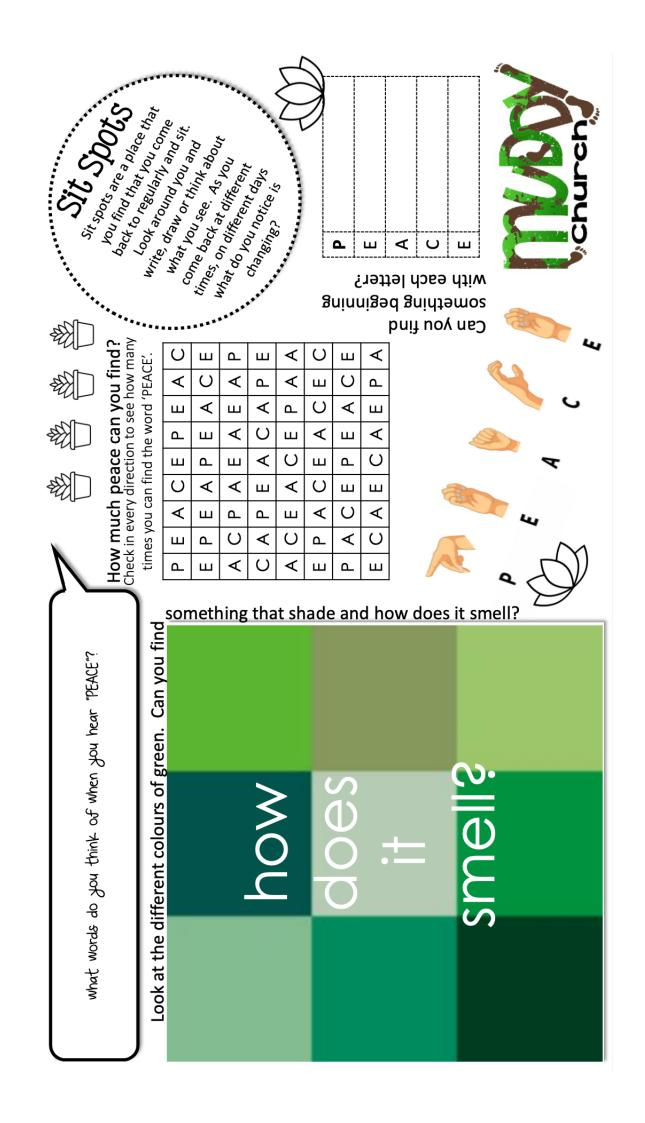


## PEACE Themes









could have a station/space where people add their hand print watered down mud, paint or just draw around if people don't onto an old sheet or large piece of paper. This could be using Hand prints – if you are doing this as part of an activity you

## Activities

you could write encouraging hang them along your route. shapes from card or foil and Can you make some angel Angels for the Pathway – messages on them. want to get too messy!



Can you find some larger stones or pebbles? Take care not to damage the space or take a bugs hiding hole. You could paint or write on these – perhaps a word about safety, home, belonging, refuge or encouragement. You could also invite people to paint their house on the rock and then put them together to make an image of your



Have you ever met someone who needed a safe place to stay? In 2018, 71 million people were forcibly displaced around the world.

opportunity. How could you welcome someone from another place? 25.9 million of those are refugees. 37,000 people are forcibly displaced every day as a result of conflict/ persecution. Refugees and asylum seekers are people with lives and stories, they often are in this country hoping for something more – safety, security,





### PRAYER ideas





#### PINWHEEL PRAYERS

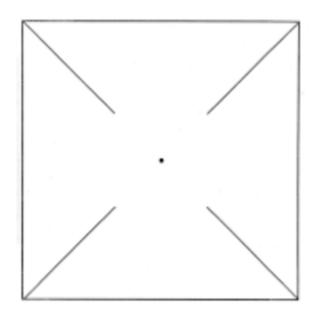
Take a square of paper and write your prayer onto it.

Make four cuts towards the centre but not completely.

Take one corner and wrap it into the middle.

Fasten this to a stick or paper straw with a pin or paper fastener.







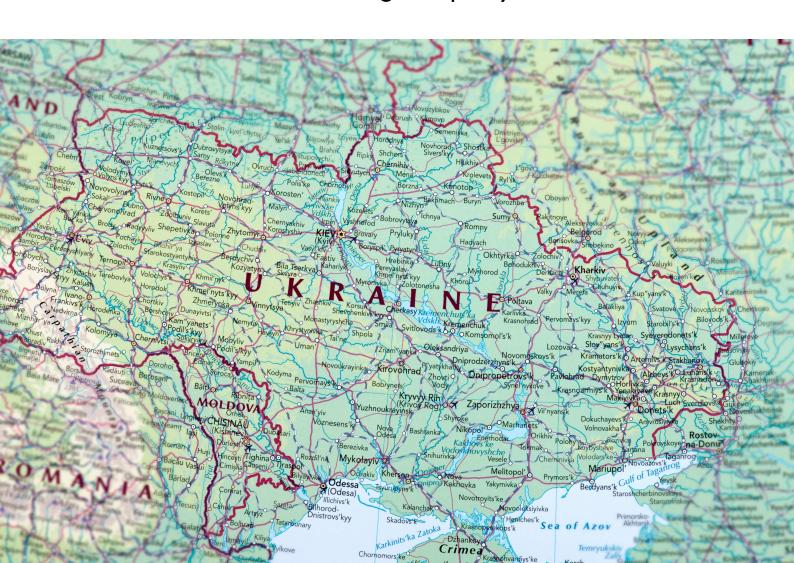
This may be a little bit bigger than you can manage but is quite simple.

Take small squares of yellow paper and roll them into a cone (staple or glue dot).

Fasten these together to form a circle, add prayers onto your paper.



Cut out heart shapes to make keyrings or decorations to hang as prayer reminders








to add together and pray or reflect as you place them on the ground.





#### PETAL POWER

Collect some yellow leaves or petals from a wander to make a flower decoration. Think of things you are picking up.



#### THUMBPRINT FLOWERS

Simply dip your thumb or finger into yellow paint to make the petal shapes.

The centre is done through a sponge or crumpled paper towel, dipped in brown/black paint.





#### **BLOOMING HANDS**

A group could each cut around their hand shape or can be done individually to make a sunflower.

Prayers can be written on the hands or used as a prayerful activity or display.



#### SUNFLOWER TUBES

A lovely craft even for littlest ones or those with limited dexterity.

Snip around the end of a cardboard roll to make petals. Dip this in yellow paint and then print onto your paper.



#### PRAYING HANDS

Fold a piece of paper in half

Draw around one hand onto one side ensuring your thumb and forefinger touch the fold

Cut around the hand and open up.



#### RIBBONS OF HOPE

Using an accessible space such as a railing, gate or tree invite people to add a prayer ribbon.

This is a wonderful way to engage with the community and make a display of your thoughts and prayers.

